

## DOOR & DRAWER COMBO UPRIGHT REACH-INS TOP MOUNT CONDENSING UNIT

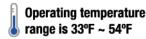
Project Name:	
Project Location:	
Model #:	Quantity:
Available Warehouse:	

## **ES Series**

## **Model: ESR1D2**



























Please visit our website for updated Energy Efficiency information

Ref/	Doors	ors Capacity Shelves Refrigerant HP Power	Amps	Amns Crated	Exterior Dimensions						
Frz/Dual	50010	Cu. Ft.	CHOIVES	Homigorant		V-Hz-Ph	Allipo	Weight	L	D	H*
REF	1(H) 2(DR)	23	2	R-290	1/4+	115-60-1	3.7	340 lbs (154kg)	29.25" (743mm)	31.625" (803mm)	74.25" (1886mm)

### Refrigeration System

- Top mounted, self-contained and fully detachable Blizzard R290 condensing unit uses environmentally friendly, EPA-compliant R290 refrigerant with zero (0) Ozone Depletion Potential (ODP) and three (3) Global Warming Potential (GWP). Blizzard R290 is easily replaceable and requires no on-site brazing.
- Electronically commutated (ECM) fan motors achieve rapid cooling with less energy consumption.
- Full-length air duct system and airflow guard ensure optimal circulation of cold air.
   Time-initiated and temperature-terminated auto defrost cycle for seamless operation.
- Large capacity, corrosion-resistant condenser and evaporator coils.
- Self-maintaining, energy-efficient condensate drain pan requires no external drains or electric heaters.

  High performance, auto-reverse condenser fan motor supports compressor ventilation and condenser coil cleaning. Refer to owner's manual for full maintenance instructions.
- Pressure relief devices allow smooth access to cabinet interior when reopening doors.
- · Pre-wired and ready to plug, 115V/60Hz/1Ph, NEMA 5-15P.

### **Cabinet Construction**

- Heavy duty stainless steel interior / exterior with rounded corners for a hazard-free workspace.
- · Open spaced interior with no walls between compartments.
- Galvanized steel top, bottom and rear.
- · 2.5" thick high density polyurethane insulation.
- · Four 5" swivel casters with locks on front set and two front leg stabilizers.

### Lighting

· Energy efficient silicone coated and shatter-proof LED lighting provides bright, high color illumination with low heat output.

### **Doors**

- · Heavy duty stainless steel interior / exterior.
- · 2.5" thick high density polyurethane insulation.
- Frame heaters prevent exterior moisture build up.
- Self-closing with adjustable torsion system for a positive seal.

  Thick gauge, stainless steel drawer frames with low-friction ball bearings.
- Snap-in magnetic door and drawer gaskets make cleaning and replacement an easy process.
- High strength, recessed door handles.
- Pre-installed door locks keep your items safe from theft (does not apply to drawers).

- Epoxy coated, steel wire shelves (see table for quantity).
- · Height adjustable stainless steel clips.

### **Temperature Control**

- · Multi-function digital controller with easy to read LED display.
- · Factory preset temperature, 35°F for refrigerators and -4°F for freezers. Temperature setting range from 33° F to 54°F for refrigerators and -10°F to 54°F for freezers.
- Audible overheat protection alarm for compressor and condenser coil.

### **Options**

- · Additional shelving.
- 3" swivel casters with locks.
- · 3.5" 6" height-adjustable and interchangeable legs.



# **DOOR & DRAWER COMBO UPRIGHT REACH-INS**TOP MOUNT CONDENSING UNIT

## ES Series Model: ESR1D2

### **DIMENSIONAL DATA**

External Dimensions	L	29.25" (743mm)
	D	31.625" (803mm)
	Н*	74.25" (1886mm)
Crated Weight		340 lbs. (154kg)
Doors/Drawers/Lids		1(H) 2(DR)
Max Weight Support (LBS)		-

### STORAGE DATA

Net Capacity Cu. Ft. ►	23
Shelves	2
Barrels	-
20 oz. Bottles	-
12 oz. Bottles	-
12 oz. Cans	-
8" Mugs	-
# of Pans (Top)	-
# of Pans (Drawer)	-
Dividers	-
Trays	-

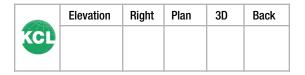
### **ELECTRICAL DATA**

Voltage	115-60-1
Full Load Amperage	3.7A
Feed Wires with Ground	3
Cord Length	9ft
NEMA Plug Type	(i) NEMA 5-15P

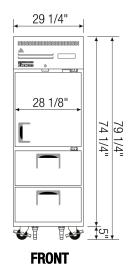
### **REFRIGERATION DATA**

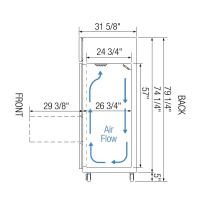
Compressor Mounting	Тор
Refrigerant	R-290
Compressor HP	1/4+
BTU/HR †	1926

### **KEY**



### **PLAN VIEW**





24" 31 5/8" 58 5/8"

## SIDE

### **ACCESSORIES & OPTIONS**

Part Number	Description
<b>Additional Shelving</b>	Contact Everest Refrigeration for more information.
AJL03-00	Interchangeable Leg for Caster
CASA3-01	3" Overall Height Caster Assembly - (2) Front (2) Rear